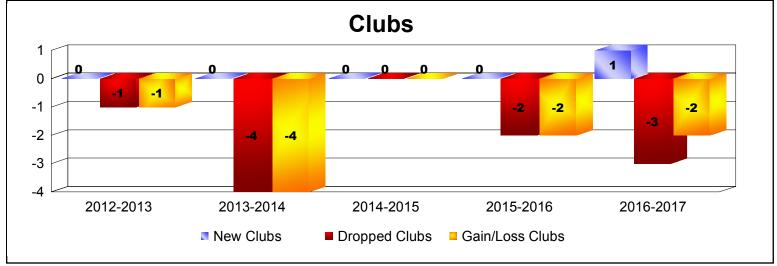
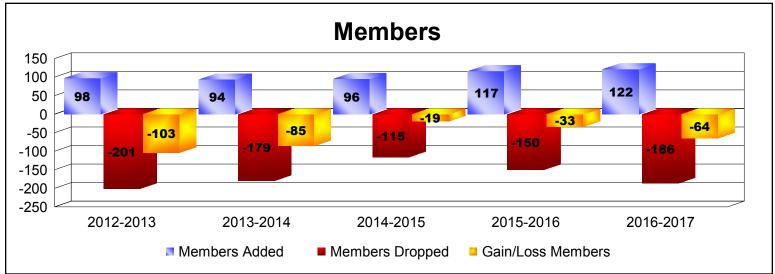
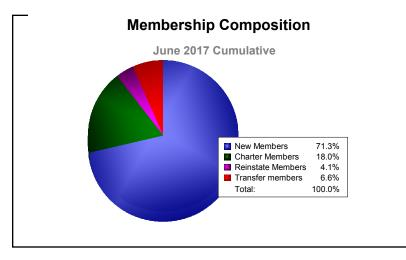
District 25 B

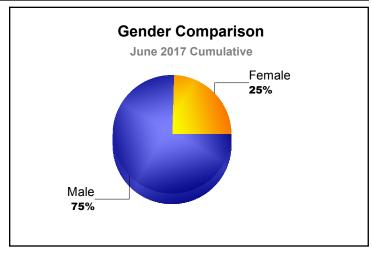
As of June 2017 Cumulative

Year	New Clubs	Dropped Clubs	Gain/ Loss Clubs	New Members	Charter Members	Reinstate Members	Transfer Members	Total Member Added	Total Members Dropped	Gain/ Loss Members
2012-2013	0	-1	-1	89	1	6	2	98	-201	-103
2013-2014	0	-4	-4	83	0	5	6	94	-179	-85
2014-2015	0	0	0	85	1	5	5	96	-115	-19
2015-2016	0	-2	-2	94	2	8	13	117	-150	-33
2016-2017	1	-3	-2	87	22	5	8	122	-186	-64
Average	0	-2	-2	88	5	6	7	105	-166	-61









MBR0065 Page 1 of 1 7/21/2017 12:48:40PM